



TIFFANY CEILING

1714

3xE27/40W

EAN 8585032239229

↔400mm \$120mm









TIFFANY CEILING


1713

3xE27/40W EAN 8585032239212

↔400mm \$120mm











TIFFANY TABLE



81

↔200mm \$335mm

1xE14/40W EAN 8586007088866



88

1xE14/40W EAN 8585032207624 1xE14/40W EAN 8586007088842

79

↔200mi

↔200mm \$335mm





TIFFANY I.

What is special about Tiffany lamps?

Tiffany lamps are characterized by their intricate organic patterns, harmonious color palettes, and jewel-like stained glass. Each lamp is handmade by skilled craftsmen, not mass- or machine-produced.

These iconic stained glass lanterns have been popular for over a century because they are incredibly distinctive, but they can still be beautifully integrated into almost

They are named after their inventor, American designer Louis Comfort Tiffany.



1xE14/40W EAN 8585032233562 ↔305mm \$170mm

↔400mm \$1200mm

(F)





1xE14/40W EAN 8585032233555







TIFFANY II.





202

1xE14/40W EAN 8585032238598 ↔200mm \$335mm **203**

1xE14/40W EAN 8585032238604 ↔300mm \$180mm







TIFFANY III.



Omm 174

↔410mm \$1200mm

1xE14/40W EAN 8585032233654 



173

1xE14/40W EAN 8585032233647 ↔200mm \$335mm

TIFFANY IV.

Tradition of decorative art



59

↔415mm \$1450mm

2xE27/60WEAN 8586007084783



73

1xE14/40WEAN 8586007084998

↔310mm \$150mm

(<u>1</u>) (<u>2</u>)


1xE14/40W EAN 8586007084882

69

↔200mm \$355mm







TIFFANY



Every lamp is prepared by using the copper-foil method.

First, a pattern for the lamp is drawn out on a heavy piece of cardboard. Next, a number and glass color are written on the pattern piece. After the pattern is drawn and labeled, the glass is laid over it and traced. Once the pattern is traced onto the glass, the pieces can be cut and ground to their correct shape. Next, the pieces need to be cleaned so the copper foil can be applied to the edges. The copper-foil solution allows the pieces to adhere together. After the lamp has been placed accordingly and it is fully bonded, the edges are soldered together for a firm hold. Finally, after the lamp has been soldered, it is cleaned.

All Tiffany lamps are made by hand in the same way and cannot be made by machine or automation in any



95

2xE27/60W EAN 8585032215049 ↔400mm \$1200mm



96 1xE27/60W EAN 8585032215056











TIFFANY VI.



82

1xE27/60W EAN 8585032200663 300mm \$490mm

841xE14/40W

EAN 8585032206436







TIFFANY

109

2xE27/40W EAN 8585032218309

(F)

Perfection in every detail



67 1xE14/40W EAN 8586007084868

2xE27/60W EAN 8586007084776 ↔415mm \$1415mm



1xE27/60W

53

EAN 8586007087555

72

1xE14/40W EAN 8586007084981 ↔310mm \$170mm



26



TIFFANY VIII.

Geometric patterns in Tiffany style

Geometrical designs became very fashionable during the Art Deco period.

Typical is the use of symmetrical, cohesive patterns which are used repeatedly throughout the designs. Some designs have different pieces of striking colored glass, whereas other designs are more detailed and vibrant.

The use of contrasting and striking colored glass is typical for this style.









100

↔400mm \$1450mm

2xE27/60W EAN 8585032218248





102

1xE14/40W EAN 8585032218262



101 ↔200mm \$355mm

1xE14/40W EAN 8585032218255

144 2xE27/60W

↔400mm \$1400mm

EAN 8585032226410



20





103

↔400mm \$1450mm

2xE27/60WEAN 8585032218279





108

⇔300mm \$180mm

1xE14/40W EAN 8585032218293





107

↔200mm \$335mm

1xE14/40W EAN 8585032218286





↔460mm \$1530mm

2xE27/60W EAN 8585032226427




TIFFANY IX.

Tiffany nature style

The natural style is very traditional. It is the first style which has been created and is all about floral designs, floral motives and creations inspired by nature. Think of all the treasures that nature brings. Take a look at the pure artwork and the colorful touches of nature.

A typical Tiffany lampshade might feature a sparkling swarm of dragonflies, an energetic overgrowth of springtime blossoms, or a tangle of grapevines ripe for the picking. These patterns are brought to life by a harmonious arrangement of bold colors that expertly play with contrasting and complementary hues.







TIFFANY XI.



211

2xE27/60W EAN 8585032237270

212 **2xE27/60W** EAN 8585032237287







A touch of luxury

TIFFANY XII.



213

↔400mm \$1200mm

2xE27/60WEAN 8585032237294





↔300mm \$180mm

1xE14/40W EAN 8585032237317

215

214 1xE14/40WEAN 8585032237300

TIFFANY XIII.

Tiffany lamps are typical of the boho style

What is boho style or decor? Boho is unconventional and free-spirited, and the style and decor reflect that, bringing a mixture of patterns, textures, woods, colors, and metals to the home.

What colors are used in boho decor? Think neutral colors with splashes of warm, bright colors thrown in.



217

2xE27/60W EAN 8585032237331 



218

↔175mm \$320mm

1xE14/40W EAN 8585032237348



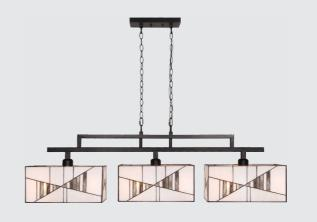












TIFFANY XV.

216

3xE27/60WEAN 8585032237324

↔1090mm \$1390mm



40 EAN 8585032238048



226

↔400mm \$1200mm 2xE27/60W





228

1xE14/40W EAN 8585032238062



↔300mm \$180mm



227

1xE14/40W EAN 8585032238055

↔175mm \$320mm

TIFFANY XVI.


High quality, manufactured by hand, meet European standards

Tiffany lamps use metal to connect separate pieces of glass. Metal is a material often associated with the clean lines, sharp angles, and monumental skyscrapers of modernity-which makes Tiffany's intricate, undulating metalwork unexpected and eye-catching.

The hollow base of a Tiffany lamp is typically made of pure brass featuring organic curves and motifs. Tiffany lamp base would feature additional decorative elements, like art pottery, or delicate enamel or mosaic work in colors meant to complement a particular lampshade design.











TIFFANY XVII.





222

1xE14/40W EAN 8585032238000 ↔300mm \$180mm

2211xE14/40W
EAN 8585032237997

↔175mm \$335mm



TIFFANY XVIII.

Innovative series of atmospheric contemporary lamps

Tiffany lamps do not only bring light, but also add color and warmth to any interior.

A simple tip to enhance the colors is to always use clear bulb instead of pearl or opal bulbs. A clear bulb creates a sparkling effect through the colored translucent glass of the Tiffany lamp.



223

2xE27/60W EAN 8585032238017 ↔400mm \$1200mm





225

1xE14/40W EAN 8585032238031 ↔300mm \$180mm



1xE14/40W EAN 8585032238024

224

↔175mm \$335mm







Interplay of shapes and colors

TIFFANY XIX.



229

EAN 8585032238550

2xE27/60W



230

1xE14/40W EAN 8585032238567 EAN 8585032238574

231







TIFFANY XX.



1701 1xE14/40WEAN 8585032239090



1702 2xE27/60W, 1xE14/7W

↔300mm \$560mm

2xE27/60W, 1xE14/7WEAN 8585032239106









1700 2xE27/60W

EAN 8585032239083

⇔400mm \$970mm

1703 1xE27/60W EAN 8585032239113

nw



↔300mm \$150mm





TIFFANY XXI.

Perfection in every detail





1704

2xE27/60W EAN 8585032239120 ↔400mm \$970mm

1707

1xE27/60W EAN 8585032239151 ↔300mm \$150mm



1705

1xE14/40W EAN 8585032239137 ⇔200mm \$360mm

1706 2xE27/60W, 1xE14/7W

EAN 8585032239144



TIFFANY XXII.

Texture with unique gauzy and milky effect

The glass pieces of a Tiffany lamp are translucent enough for light to pass through, but their texture often has a gauzy or milky effect. This quality showcases the hand of the artisan by emphasizing the purposefully subtle variations in texture, thickness, and color saturation.



1708

2xE27/60WEAN 8585032239168





1711

1xE27/60WEAN 8585032239199



1xE14/40W EAN 8585032239175

1709





2xE27/60W, 1xE14/7W EAN 8585032239182









